

How to Schedule, Reschedule, Cancel, and Switch Your DANB Exam between Online Proctoring and In-person

Table of Contents

Scheduling your exam at a Pearson VUE test center	2
Scheduling your online proctored exam	7
Rescheduling your exam appointment	11
Requesting an additional 60-day testing window	13
Canceling your exam appointment	14
Canceling your 60-day testing window to receive a partial refund	16
Switching your exam appointment between in-person and online proctoring	18

1. Log in to your DANB account.

Username Password	
Login	
Forgot Username or Password? New Customer? Click here	

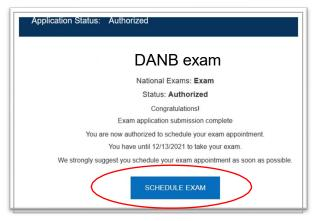
2. Go to the "Applications in Process" section.

After you log into your account, on your dashboard screen, go to the "Applications in Process" section and click on the name of the exam you would like to schedule.

△ Notifications	
Applications in Process	
APPLICATIONS	STATUS
DANB exam	Authorized

3. Click "Schedule Exam."

You will be taken to the exam page that will prompt you to schedule your exam. Click the "Schedule Exam" button.



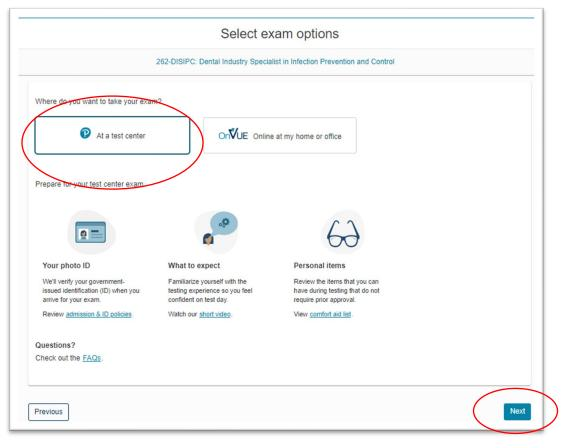
4. Select the exam you wish to schedule.

You will then be taken to your Pearson VUE dashboard, where you will see the name of the exam you are authorized to take. Under "Pre-approved Exams," click on the name of the exam you wish to schedule.

Dashboard	
Chedule an exam Pre-approved Exams 123-DANB exam	My Account My Profile Preferences Exam History View Score Reports
/iew an upcoming test center appointment	My Receipts

5. For some exams, you will have the option to choose between an online proctored or an in-person exam appointment.

Select "At a test center" and click "Next." If you applied for an exam that does not offer online proctoring, this screen will not appear, because you must schedule at a test center – skip to step 6.



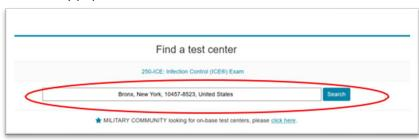
6. Agree to the policies.

You will then see a screen with DANB policies. Read the policies, and then click "Agree."

	Agree to DANB policies
DANB policies	
ferms and Conditions	
Important: Please go to the P health and safety measures re	earson YUE COVID-19 Update web page the day before your exam to review the latest face mask policy and other quired at your test center.
By scheduling your test appoir requirements upon arrival at th	tment, you agree to comply with these requirements. You will be asked to acknowledge these conditions and a test center.
Admission Policy	
	on the day of the test along with one (1) valid form of identification. Acceptable forms of identification are explained in ard, Inc. (DANB) Application Packet and on the Test Admission Notice you received from DANB.
personal information is correct. L	on carefully to ensure that your scheduled appointment is at the correct location, on the day you requested and all of the ook closely at the spelling of your name and make sure it matches the name printed on your identification. The middle of out, but the hittlial must match (e.g., "M" on the ID and "Mary" on this document is acceptable, and volversa). If you
Cancellation Policy	
-800-525-2586 or visit www.pea ancellation fee and the non-refu usiness days prior to the end of oes not show up for a schedule	nd do not wish to reschedule, it is necessary to contact the Pearson Professional Testing Center Registration line at <u>resonvue</u> , comdate) at least 24 hours prior to the examination date. In order to be eligible for a refund (minus a ndable application fee), you must also notity DANB by sending in a Request to Cancel and Exam form at least two our 60-day testing window. A candidate who cancels less than 24 hours prior to the scheduled examination date or d exam, forfets the entire application fee and must reapply to receive a new 60-day window. The original eligibility e appointment was canceled at less 24 hours in advance. See the UANB application packet for more details.
lease open and read all future r	nail and/or email from Pearson VUE. There will be important information regarding your appointment.
Additional Information	
ppointment Length	
	ntment Length ² does not reflect the actual amount of time aliotted for the exam ("Length of Test"). Your "Appointment -scored sections such as tutorials, the Candidate Agreement and post exam surveys.
revious	Agree

7. Find a test center.

On the next screen, you can type in an address or ZIP code to search for test centers. The address DANB has on file will automatically populate here.



8. Select a test center.

Scroll down on the page to select up to three test centers to compare appointment times. Select your test centers and click "Next."



9. Find an appointment time.

The next screen will display your selected test centers and a calendar with available dates for an exam appointment. Click on a test center and date to view the available appointment dates.

	Find an	appointme	ent					
leip	oful hints:							
•	 When you select your appointment time, double-check the time f 24 hours a day. For example, depending on the time format you 							
	(13:00 or 1:00 PM) appointment.	preier, note whethe	you have	chosen a	il early mo	ming (01.	JU AMI) OI	mouay
	• Time format and time zone display use default settings but can b	e adjusted to your p	ersonal pr	eference.				
	Pearson Professional Centers NY (W 44th St)	Select I	Date					
۲	Pearson Professional Centers-NY (W 44th St)	Select I	Date	vailable a	ppointmen	12		
۲	Pearson Professional Centers-NY (W 44th St) 19 West 44th Street Suite 306	Why can't						
۲	19 West 44th Street Suite 306 New York, New York 10036				ppointmen october 20			>
۲	19 West 44th Street Suite 306	Why can't					Fr	> Sa
•	19 West 44th Street Suite 306 New York, New York 10036	Why can't	I find an a	0	ctober 20	21	Fr	
	19 West 44th Street Sulle 306 New York, New York 10036 United States Pearson Professional Centers-NY (Lexington Ave) 355 Lexington Ave	Why can't	I find an a	0	ctober 20	21	Fr 1	Sa
	19 West 44th Street Sulle 306 New York, New York 10036 United States Pearson Professional Centers-NY (Lexington Ave) 365 Lexington Ave 20th floor	Why can't < Su	l find an a	O Tu	october 20 We	21 Th	1	Sa
	19 West 44th Street Sulle 306 New York, New York 10036 United States Pearson Professional Centers-NY (Lexington Ave) 355 Lexington Ave	Why can < Su	I find an a Mo	Tu 5	we	21 Th 7	1 8	Sa 2 9
	19 West 44th Street Sulle 306 New York, New York 10036 United States Pearson Professional Centers-NY (Lexington Ave) 355 Lexington Ave 20th floor New York, New York 10017	Su 3 10 10	Mo 4	0 Tu 5 12	We 6 13	21 Th 7 14	1 8 15	Sa 2 9 16

Then select an available time. Pay close attention to the time zone and time of day (AM or PM).

2. Select your available start time for Thursday	y, June 30, 2022
How would you like available times displayed?	
12 hr (e.g., 2:00 PM) 24 hr (e.g., 14:00)	
Times are displayed in your preferred test center's time zone(America/Chicago - CDT).
Morning	Afternoon
	None available

10. Review your exam date and time.

The next screen will display your selected exam date and time. If you want to change your date and time, click the "Change Appointment" link. If the date and time are correct, click the "Next" button.

Review and confirm contact information to avoid issues (on test day.		
Description	Details	Actions	
Exam 262-DISIPC: Dental Industry Specialist in Infection Prevention and Control Language: English Length: 150 minutes O Accommodations: Extra Time - Double Time <u>View Accommodation Details</u>	Appointment Thursday, June 30, 2022 Check-in time: 1:00 PM America/Chicago - CDT Start time: 1:30 FM America/Chicago - CDT change Appointment	Remove	
onfirm contact information Your name must exactly match the identification (ID) t <u>pdate my information</u> ame:	hat is presented at time of testing or you will not be able to t	ake your exam.	
ackie Test elephone: 1 312-280-3465			

11. Confirm your exam appointment information.

Review your exam appointment details. Click "Submit Order" to confirm your appointment.

Description	Details	
Exam	Appointment	
262-DISIPC: Dental Industry Specialist in Infection Prevention and Control	Thursday, June 30, 2022 Check-in time: 5:45 PM America/Chicago - CDT	
	Start time: 6:15 PM America/Chicago - CDT	
Language: English Length: 150 minutes 0		
Accommodations: Extra Time - Double Time		
View Accommodation Details		
revious Cancel Order		
Califerorder		
Cancel Order		
		Submit Ore

1. Log in to your DANB account.



2. Go to the "Applications in Process" section.

After you log into your account, on your dashboard screen, go to the "Applications in Process" section and click on the name of the exam you would like to schedule.

△ Notifications	
Applications in Process	
APPLICATIONS	STATUS
DANB exam	Authorized

3. Click "Schedule Exam."

You will be taken to the Pearson VUE portal, which will show the exams that are approved for scheduling in the Preapproved Exams section. Click on the name of the exam you wish to schedule.

Application Status: Authorized	Dashboard	
DANB exam National Exams: Exam Status: Authorized Congratulations! Exam application submission complete You are now authorized to schedule your exam appointment. You have until 12/13/2021 to take your exam.	DANB Exams Pre-approved Exams • 003-AMP-LORP: Anatomy. Morshology and Physiology (AMP®) Exam Do you have a private access code?	My Account My Profile Preferences Exam History Vrew Score Reports My Receipts
We strongly suggest you schedule your exam appointment as soon as possible.	Upcoming Appointments You do not have any appointments scheduled.	

4. For some exams, you will have the option to choose between an online proctored or an in-person exam appointment.

Select "Online at my home or office" and click "Next." If you applied for an exam that does not offer online proctoring, this screen will not appear, because you must schedule at a test center.

			1
Where do you want to take your exa	m?		
•			
At a test center	OnVUE Online	at my home or office	
Prepare for your online exam at your	r home or office		
Your computer	Your testing space	Your photo ID	What to expect
Use a personal computer that has a reliable webcam and internet	The room should be a distraction- free, private place.	We'll verify your government- issued identification (ID) when you	Check in for your OnVUE exam 30 minutes before your appointment
connection.	See acceptable spaces and view	arrive for your exam.	time.
Run system test.	permitted comfort aid list.	Review admission & ID policies	Watch our <u>short video</u> to get familiar with the process.
Questions?			
Check out the OnVUE FAQs and mi	inimum technical requirements.		

5. Agree to the online exam policies.

The next screen will ask you to agree to the online exam policies. Read each policy and check the box next to each one. Click the "Next" button.

003-AMP-L	LORP: Anatomy, Morphology and Physiology (AMP®) Exam
To take this exam in an online environment, please	e agree to the following terms and conditions.
("Agreement"). This Agreement is entered into by a program owner ("Test Sponsor"). This Agreement r	I hereunder you understand and agree to the terms set forth in this Candidate Agreement and between you as a test taker, Pearson VUE, a business of NCS Pearson, Inc., and your testing represent your understanding and acceptance of Pearson VUE's <u>Physoy and Cookies Policy</u> of cookies to support your testing experience. You also understand, acknowledge and agree that the rent, privacy policy.
recording of your entire testing session and you ag of such data to Pearson VUE's hub server, located processors for the processing of your personal info USA or elsewhere. Pearson VUE and other data public be located outside of the United Kingdom, the Euro data transfer agreements with such entities for the	brief in our <u>Privacy and Cookes Policy</u> , you acknowledge and agree to the video and audio pree to the processing of such personal information and test data by Pearson VUE and to the transfer in the USA, as the data processor, is authorized third parties. If any, both the capacity as data privation and test data on the string program sponsor, as the data controller, located in the coressing entiles. If any, are the recipients of your personal information and test data and are or may opean Union, and the European Economic Area, however, Pearson VUE will enter hint erasonable purpose of communicating and hollowing the instructions of your testing program sponsor and for the confidentiality and integrity of your personal information and lest data.
as determined by the testing program sponsor, you voice, desk, and workspace will be captured and p voice, desk, and workspace will be captured and p voicestand will be detectable by test proctors. By acce nappropriate or wrongful conduct, as determined in	e-proctoring platform, which is not mandatory in the event that there are other ways of taking the test and your computer will be monitored during your entire testing session in real time so that your face. so solve proceed for the purposes of east cuality, test scorely and the hitely of the testing process. will be monitored at your location through audio, technology and video means so all activity at your essing this website and toking this box you signify your adhowledgement and agreement that any pearson VUE's the test procetor is use discretion, whiteneed while monitoring your testing session gram sponsor and may also be reported to the appropriate governmental authorities, including, but
present in your physical location, whether visil making of noise or through sounds irrespectiv	you signify that you understand, acknowledge and agree that if any third party is: <u>1) detected as being</u> bie or not; c; 2) overheard in any manner, whether physically detected through moviment and c of whether they are in your current location or not during your testing session, the test will cg. Further, you understand, acknowledge and agree that if your testing session is terminated for this ar ethnid, credit or voucher;
Facial Comparison Policy	
process. It will compare your facial image to the or develop, upgrade, and improve this application. If	may use facial comparison technology for the purpose of verifying your identify during the testing nee on your identification and to facial images captured during the testing process and help us further you do not agree to the use of facial comparison technology during your testing session, do not accept allazion online. Instead, please call the Pearson VUE call center to compile your registration.

6. Confirm your time zone.

Г

Select "No, change time zone," or "Yes, that's right!" If you selected "No, change time zone," follow the prompts to change to your correct time zone.

Is this y	our preferred t	time zone?		
America	Chicage CDT			
No.ch	ange time zone	Ves t	hat's right!	5
NO, CI	ange ame zone	100,1	nut 5 fighte	

7. Select your exam date.

The next screen will display a calendar where you can select your desired exam date. On this screen, you can also select how you would like the times displayed.

	Only dates with ap	pointmen	t availabil	lity can be	selected.		
	<		June 2022				>
	Su	Мо	Tu	We	Th	Fr	Sa
				1		3	- 4
	5	6		8	9		- 11
		13	14	15	16	17	18
	19	20	21	22	23	24	25
	26	27	28	29	30		
Why can't I find an available app		hursday	, June	30, 202	2		
3. Select your available s	start time for 1						

After you select how you want the times displayed, you will see the available times for your selected date. Select your preferred exam time. Pay close attention to the time of day (AM or PM).

How would you like avail	able times displayed	1?	
12 hr (e.g., 2:00 PM)	24 hr (e.g., 14:00)		
NOTE: Your online testing	check-in time will be 3	I0 minutes prior to your se	lected appointment start time.
		Morning	Afternoon
		12:15 AM	1:30 PM
		6:45 AM	3:15 PM
			3:45 PM
			5:45 PM
			6:15 PM
			7:45 PM
			8:15 PM

8. Review your exam date and time.

The next screen will display your selected exam date and time. If you want to change your date and time, click the "Change Appointment" link. If the date and time are correct, click the "Next" button.

Review and confirm contact information to avoid issues	on test day.		
Description	Details	Actions	
Exam 262-DISIPC: Dental Industry Specialist in Infection Prevention and Control Language: English Length: 150 minutes Accommodations: Extra Time - Double Time View Accommodation Details	Appointment Thursday, June 30, 2022 Check-in time: 1:00 PM America/Chicago - CDT Start time: 1:30 PM America/Chicago - CDT Change Appointment	Remove	
Confirm contact information Your name must exactly match the identification (ID)	that is presented at time of testing or you will not be ab	ie to take your exam.	
ame: ackie Test			
elephone: 1 312-280-3465			

1

9. Confirm your exam appointment information.

Review your exam appointment details. Click "Submit Order" to confirm your appointment.

Description	Details	
Exam 262-DISIPC: Dental Industry Specialist in Infection Prevention and Control Language: English Length: 150 minutes 0	Appointment Thursday, June 30, 2022 Check-In time: 5:45 PM America/Chicago - CDT Start time: 6:15 PM America/Chicago - CDT	
Accommodations: Extra Time - Double Time		
revious Cancel Order		
		Submit Order

Rescheduling Your Exam Appointment

1. Log in to your DANB account.

Username Password		
	Login	
	Forgot Username or Password? New Customer? Click here	

2. Go to the "Applications in Process" section.

After you log into your account, on your dashboard screen, go to the "Applications in Process" section and click on the name of the exam you would like to reschedule.

A Notifications	
Applications in Process	
APPLICATIONS	STATUS
DANB exam	Authorized

3. Go to "Reschedule Your Exam Appointment."

Click the "Reschedule Your Exam Appointment" menu option from the left-hand side. Read the instructions provided and click the "Schedule Exam" button.

	Follow the below steps to reschedule your exam appointment within your 60-day testing window up to 24 before your scheduled appointment:
Schedule Your Exam Appointment	1. Click the Schedule Exam button below.
Testing Day Information	2. You will be redirected to your Pearson VUE Dashboard. Click the link to your upcoming exam.
Study Resources	3. Click the "Reschedule" link on the right side of the page.
	4. Select the date using the calendar, then select the time
Reschedule Your Exam Appointment	5. Agree to the terms and conditions on the next page
Cancel Your Exam	6. Click "Next" on the bottom right-hand corner of the Review and Confirm page
Appointment	7. Click Confirm Reschedule on the bottom right-hand corner
Requesting a New 60 Day Testing Window	Once your appointment has been rescheduled, you will receive an email confirmation from Pearson VUE. If you do not receive the email confirmation, contact docreview@danb.org immediately to confirm your
Requesting a Partial Refund	appointment has been rescheduled.
	Infection Control exam
	Congratulations! Exam application submission complete
	You are now authorized to schedule your exam appointment.
	You have until 09/21/2022 to take your exam.
	We strongly suggest use schedule your exam appointment as soon as possible.
	SCHEDULE EXAM

Rescheduling Your Exam Appointment

4. Click on the link to your scheduled exam appointment.

View an upcoming test center appointment

Thursday, June 30, 2022

002-RHS: Radiation Health and Safety (RHS®) Example

5. Click on the "Reschedule" link on the right side of the page.

Details	Order Information
Appointment Thursday, June 30, 2022 Start time: 12:00 PM Asia/Calcutta - IST Location CTT Kaplan SQE India1 14 The Quays Delhi India <u>Test Center Information</u>	Order Number/Invoice 0000-1257-1788 Registration ID 210591058 Status Scheduled

6. Follow the prompts to select and confirm a new exam appointment. You will receive an email confirmation from Pearson VUE once your appointment is rescheduled. If you did not receive an email confirmation from Pearson VUE, you did not complete the process of rescheduling.

Requesting an Additional 60-day Testing Window

This is no longer available to submit online. If you need to request a new 60-day testing window, please submit the <u>Request a New Testing Window</u> form by mail or email.

Canceling Your Exam Appointment

1. Log in to your DANB account.

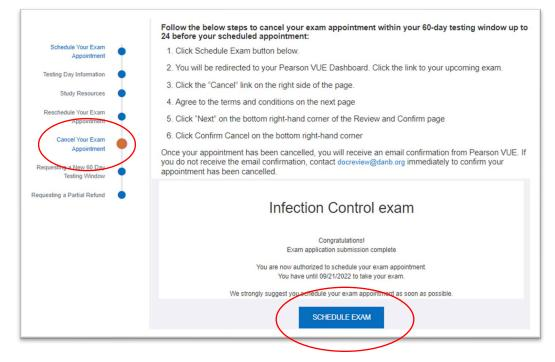
Lusername		
Password		
	Login	
	Forgot Username or Password? New Customer? Click here	

2. Go to the "Applications in Process" section.

After you log into your account, on your dashboard screen, go to the "Applications in Process" section and click on the name of the exam you would like to reschedule.

♠ Notifications	
1 Analisation in Process	
Applications in Process	STATUS
DANB exam	Authorized

3. Click "Cancel Your Exam Appointment" on the left-hand side. Read the instructions and click the "Schedule Exam" button.



Canceling Your Exam Appointment

4. Click the link to your scheduled exam.

View an upcom	ning test center appointment
Thursday, June 30,	2022
250-ICE: 250-ICE)

5. Click the "Cancel" link on the right-hand side.

Appointment	Order	Reschedule
Thursday, June 30, 2022	Number/Invoice	Cancel
Start time: 1:00 PM Asia/Calcutta - IST	0000-1257-1948	
Location	Registration ID	
CTT Kaplan SQE India1	210591068 Status	
14 The Quays	Scheduled	
Delhi		
India		
Test Center Information		

6. Follow the prompts to cancel your appointment. You will receive an email confirmation from Pearson VUE once your appointment is canceled. If you did not receive an email confirmation from Pearson VUE, you did not complete the process of canceling.

Canceling Your 60-Day Testing Window to Receive a Partial Refund

1. Log in to your DANB account.



2. Go to the "Applications in Process" section.

After you log into your account, on your dashboard screen, go to the "Applications in Process" section and click on the name of the exam you would like to reschedule.

A Notifications	
Applications in Process	
APPLICATIONS	STATUS
DANB exam	Authorized

(

3. Click "Requesting a Partial Refund" on the left-hand side. Read the policy and instructions. Click "Cancel Testing Window and Request Partial Refund."

16

Schedule Your Exam Appointment	•	If you do not wish to take the DANB exam for which you applied, you may request a partial refund, if eligible, before the end of your 60-day testing window. Once approved, DANB will issue a refund minus the \$75 processing fee and \$40 cancellation fee within 30 days (\$115 total retained by DANB).
Testing Day Information Study Resources Reschedule Your Exam	•	If you have received a new 60-day testing window for this exam for any reason, including an emergency, you will not be eligible for a partial refund. If the Cancel Testing Window and Request Partial Refund button is visible at the bottom of this page, then you are eligible to cancel your testing window for a partial refund. If you do not see the button, then you are not eligible. Please contact docreview@danb.org if you have any questions.
Appointment	•	Follow the steps below to cancel your testing window
Cancel Your Exam Appointment	•	 If you have an existing exam appointment, cancel the existing exam appointment at least 24 hours before the scheduled exam start time. Click on the "Cancel Your Exam Appointment" link to the left and follow steps listed.
Requesting a New 60 Day Testing Window	•	 Once your appointment has been cancelled, click on the Cancel Testing Window and Request Partial Refund button below to proceed with your request for a new testing window
lequesting a Partial Refund		If you do not cancel your existing appointment at least 24 hours before the scheduled exam start time or if you do not successfully submit the request to cancel your testing window before the last day of your 60-day testing window, you will not be eligible for a partial refund.
		Request New Testing Window Cancel Testing Window and Request Partial Refund

Canceling Your 60-Day Testing Window to Receive a Partial Refund

4. Click "Request to Cancel My Testing Window" on the left-hand side. Select your reason for canceling, answer the attestation and click "Next."

Submit	by the er	d of your original 60-d	ANB exam for which you lay testing window. Pleas duced fee is not eligible	se note that only your of	original testing window m	ay be cancelled. Any
			g your testing window:	Select One	>	•
	by DANB	will be issued to the	e \$40 cancellation fee original payer of my ex	kam fee.		tal of \$115 retained
		Thereby officially re	quest the cancellation of	of my testing window.		

5. Click "Submit for Refund Request."

Request to Cancel My Testing Window	•	Click below to continue: Submit for Refund Request
Submit	•	4

Switching Your Exam Appointment between In-person and Online Proctoring

If you applied for an exam that offers online proctoring, you can switch your exam from in-person to online proctored or from online-proctored to in-person.

1. Log in to your DANB account.



2. Go to the "Applications in Process" section.

A Notifications	
Applications in Process	
APPLICATIONS	STATUS
DANB exam	Authorized

After you log into your account, on your dashboard screen, go to the "Applications in Process" section and click on the name of the exam you would like to reschedule.

3. First, cancel your existing appointment.

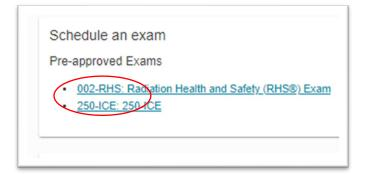
Follow the instructions provided on page 14 of this document

4. Once you have canceled your appointment, click "Return to Dashboard."

	Return to Dashboard	
Description	Details	0
Exam	Appointment	0

Switching Your Exam Appointment between In-person and Online Proctoring

5. Click the link to your exam.



6. Select either "At a test center" or "Online at my home or office."

	Select exa	am options	
	262-DISIPC: Dental Industry Specialis	st in Infection Prevention and Control	
Where do you want to take your exa		at my home or office	
Your computer	Your testing space	Your photo ID	What to expect
Use a personal computer that has a reliable webcam and internet connection. Run system test.	The room should be a distraction- free, private place. See acceptable spaces and view permitted comfort aid list.	We'll verify your government- issued identification (ID) when you arrive for your exam. Review <u>admission & ID policies</u>	Check in for your OnVUE exam 30 minutes before your appointment time. Watch our <u>short video</u> to get familiar with the process.
Questions? Check out the <u>OnVUE FAQs</u> and <u>mi</u>	nimum technical requirements.		
Previous			Next

7. Schedule your new exam appointment.

Follow the steps starting on page 3 of this document to schedule an in-person appointment. Follow the steps starting on page 8 of this document to schedule an online-proctored appointment.